COMPASS

December 2021

## Hillsborough Market Insights

# Hillsborough

DECEMBER 2021

UNDER CONTRACT

35 Total Properties



\$439K Median Price

75% Increase From Dec 2020 -4% Decrease From Dec 2020

-7% Decrease From Dec 2020 7%

Properties

65

Total

UNITS SOLD

Increase From Increase F Dec 2020 Dec 2020

11% Increase From

**\$**475K

Average Price

> 19% Increase From Dec 2020

\$445K

Median

Price

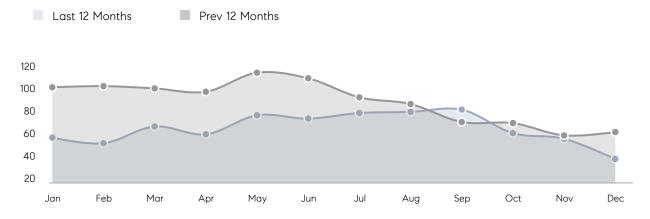
### **Property Statistics**

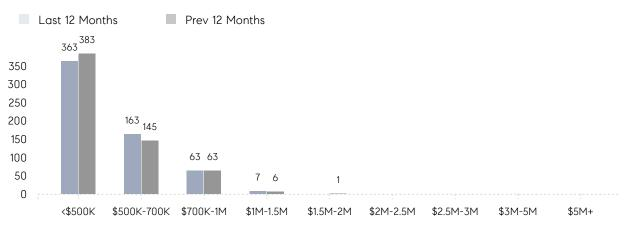
|                |                    | Dec 2021  | Dec 2020  | % Change |
|----------------|--------------------|-----------|-----------|----------|
| Overall        | AVERAGE DOM        | 32        | 30        | 7%       |
|                | % OF ASKING PRICE  | 103%      | 100%      |          |
|                | AVERAGE SOLD PRICE | \$475,957 | \$429,196 | 10.9%    |
|                | # OF CONTRACTS     | 35        | 20        | 75.0%    |
|                | NEW LISTINGS       | 23        | 29        | -21%     |
| Houses         | AVERAGE DOM        | 37        | 31        | 19%      |
|                | % OF ASKING PRICE  | 101%      | 100%      |          |
|                | AVERAGE SOLD PRICE | \$586,955 | \$546,540 | 7%       |
|                | # OF CONTRACTS     | 21        | 12        | 75%      |
|                | NEW LISTINGS       | 12        | 20        | -40%     |
| Condo/Co-op/TH | AVERAGE DOM        | 26        | 29        | -10%     |
|                | % OF ASKING PRICE  | 105%      | 99%       |          |
|                | AVERAGE SOLD PRICE | \$319,737 | \$248,292 | 29%      |
|                | # OF CONTRACTS     | 14        | 8         | 75%      |
|                | NEW LISTINGS       | 11        | 9         | 22%      |
|                |                    |           |           |          |

# Hillsborough

#### DECEMBER 2021

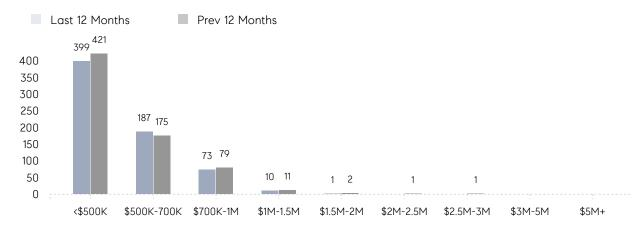
#### Monthly Inventory





### Contracts By Price Range

### Listings By Price Range



233

COMPASS

 $\sim$   $\sim$   $\sim$   $\sim$   $\sim$ / / / / / / / //// | | | | | / ------

Compass makes no representations or warranties, express or implied, with respect to future market conditions or prices of residential product at the time the subject property or any competitive property is complete and ready for occupancy or with respect to any report, study, finding, recommendation or other information provided by Compass herein. Moreover, no warranty, express or implied, is made or should be assumed regarding the accuracy, adequacy, completeness, legality, reliability, merchantability or fitness for a particular purpose of any information, in part or whole, contained herein. All material is presented with the understanding that Compass shall not be deemed to provide legal, accounting or other professional services. This is not intended to solicit the purchase or sale of any property. Any and all such warranties are hereby expressly disclaimed. Equal Housing Opportunity.

© Compass. All Rights Reserved. This information may not be copied, used or distributed without Compass' consent.